REASONS BEHIND DISCRIMINATION

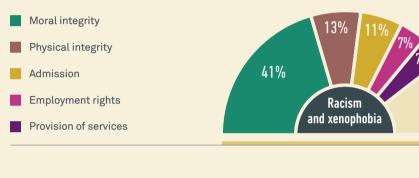
The cases handled in 2018 were due to:

38%

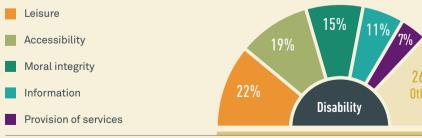


About 66% of cases of discrimination handled in 2018 were due to racism and xenophobia, LGBTI-phobia and disability.

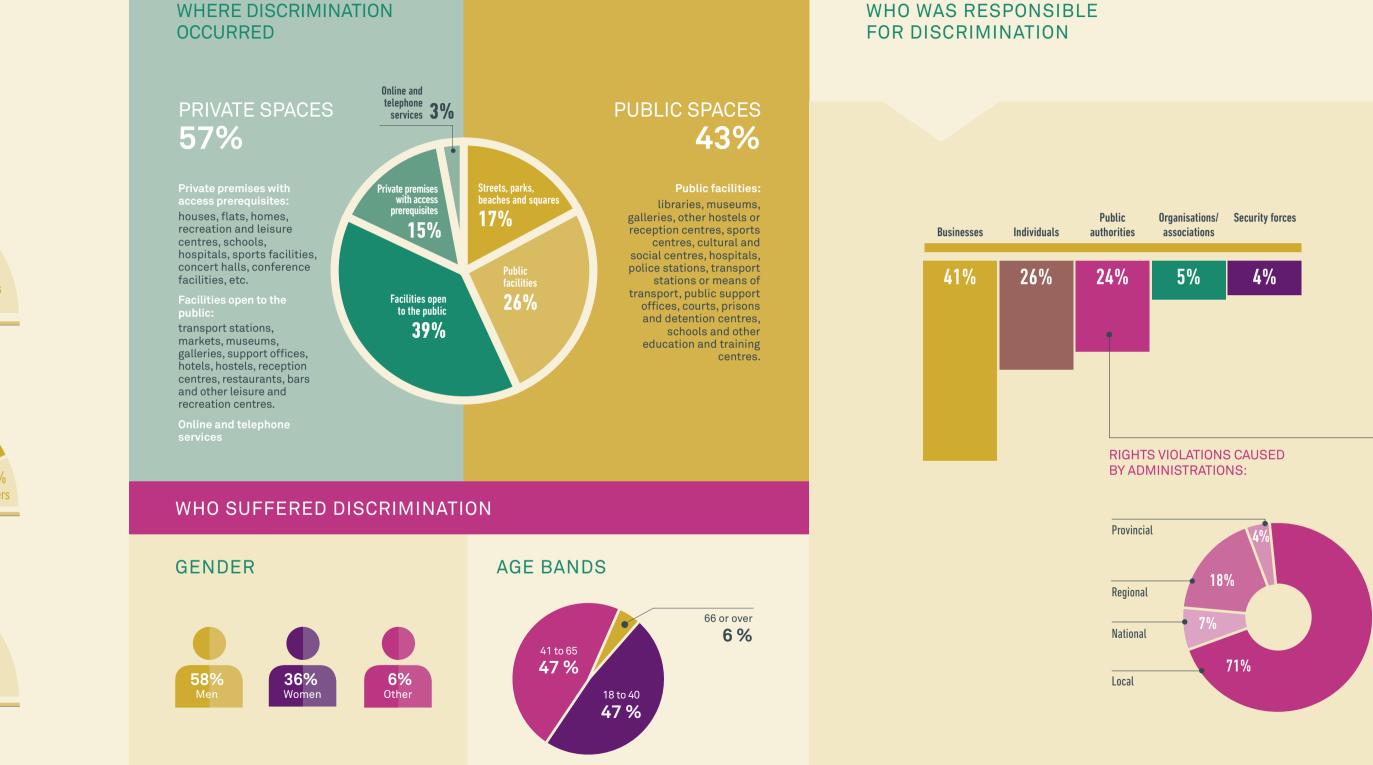
The main rights violated in each case were:







WHICH RIGHTS WERE VIOLATED The cases handled in 2018 violated the following main rights: 35% 9% 6% 4% 2% Moral integrity Provision of services Employment rights Socio-economic Accessibility benefits Information Admission Physical integrity Housing Leisure 2% 3% 4% 9% 8%



In 2018 the OND dealt with: 544 320 ENQUIRIES INFORMATION REQUESTS 224 CASES OF DISCRIMINATION. THE FOLLOWING SERVICES WHERE PROVIDED: 21% 27% 26% Coordination and referrals Guidance, support Legal advice and support and empowerment 12% 14% Psycho-social support Mediation

Contact us

In person: C/Ferran. 32 - 08002 Barcelona



By telephone: +34 93 413 20 00

Via our website: barcelona.cat/oficina-no-discriminacio

N Graphic Report

2 0 1 8

Office for Non-Discrimination

The Office for Non-Discrimination (OND) is a municipal service whose main goal is to guarantee human rights in Barcelona.

The OND handles cases of discrimination based on This graphic report shows the main data for situations handled by the OND in 2018.

The record is therefore not an overall snapshot of discrimination in Barcelona, but it does offer significant indicators on rights violations in the city.

The OND support service is aimed at all people living or staying in the city, as well as Barcelona residents who suffer discrimination somewhere other than the city.

The support service is personalised, confidential and free of charge. Practically half of service requests (48%) in 2018 were made by telephone. About 27% were made by email, compared to 23% in person at the office at C/ Ferran, 32, and 2% using Barcelona City Council's online support channel.

In addition to this support, the OND provides information and carries out actions to raise awareness on human rights such as media campaigns, and also training modules as a favoured option. These training sessions were attended by 981 people in 2018, a 52% rise compared to 2017.

The main indicators for 2018 are set out here, again showing that racism, xenophobia, LGBTI-phobia and discrimination relating to disability account for the majority of situations dealt with.